FRIGIDAIRE.



Front Load Dryer

FFQG5000QW



Optional SpaceWise® Pedestal Drawer Shown

Signature Features

Quick Dry

Dries even extra-large loads quickly and efficiently.

Large Dryer Capacity

Finish more laundry in less time with our 7.0 cu.ft. D.O.E. dryer capacity.

One-Touch™ Wrinkle Release

Prevents wrinkles, so your clothes look great every time. The Wrinkle Release System finishes by tumbling without heat.

Reversible Door

Choose which direction you want the door to open to accommodate your space.

6 Dry Cycles 7.0 Cu. Ft. D.O.E. Gas

Product Dimensions

 Height
 36"

 Width
 27"

 Depth
 30-9/16"

More Easy To Use Features

Precision Dry™ Moisture Sensor Dries even extra-large loads quickly and efficiently.

Timed Dry Cycles

Multiple Dryness Levels

Ready-Select® Controls

Easily select options with the touch of a button

Auto Dry Cycles

Control Lock

Dryness Selections

Allow for better control over fabric care and the drying process. More Dry, Normal, Less Dry or Damp can be selected. More Dry is ideal for towels while Damp is perfect for items that will be ironed.

Available in:

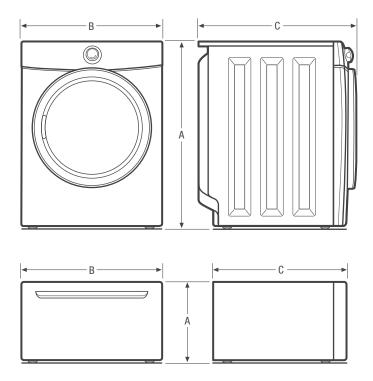


FR	G	ID		R	F
	\sim		_		_

Features			
Total Capacity D.O.E. (Cu.Ft.)	7.0		
Controls	Ready-Select*		
Dryer Drum Interior	Painted Steel		
Interior Light	Yes		
Door Trim	White		
Ready Steam™			
DrySense™ Technology	Yes		
Wrinkle Release Technology	Yes		
TimeWise* Technology	Yes		
Precision Moisture Sensor	Yes		
Time Remaining Indicator	Yes		
Cycle Status Lights	Yes		
Cycle Signal	Chime		
Cycle Signal "On/Off"	Yes		
Cycle Signal Volume Control			
Control Lock	Yes		
Start/Pause/Cancel Buttons	Yes		
Energy Saver Option			
Delay Start			
Tumble Speed (RPM)	50		
Reversible Door	Yes		
Lint Screen	Yes		
Sound Package	SilentDesign™		
Adjustable Leveling Legs	Yes		
Cycles			
Dry Cycles	6		
Specialty Cycles	0		
Options			
Temperature Selections	5		
Dryness Level Selections	4		
Timed Dry	30, 60, 90		
Optional Accessories			
Dryer Stacking Kit	PN# STACKIT4X		
15" Frigidaire® Pedestal Drawers			
Classic White (W)	PN# CFPWD15W		
Mobile Home Installation Kit	PN# 137067200		
LP Gas Conversion Kit	PN# PCK4200		
Drying Rack	PN# 137067300		
Certifications			
NSF® Certified Sanitize			
Specifications			
Maximum Exhaust Duct Length ¹ (Ft.)	64		
Gas Connection	Left Bottom Rear		
Power Cord Location	Right Bottom Rear		
Voltage Rating	120V/60Hz/15A		
Connected Load (kW Rating)@ 120 Volts²	0.75		
Amps @ 120 Volts	7		
Heating Element (BTU/HR)	20,000		
Shipping Weight (Approx.)	140 Lbs.		

Rigid metal duct preferred, semi-rigid optional and allow deductions for elbows and vents. Refer to Installation Guide on web for additional information.

For use on adequately wired 120V, dedicated circuit having 2-wire service with a separate ground wire. Appliance must be grounded for safe operation.



NOTE: For planning purposes only. Always consult local and national electric, gas and plumbing codes. Refer to Product Installation Guide on the web at frigidaire.com for detailed instructions.

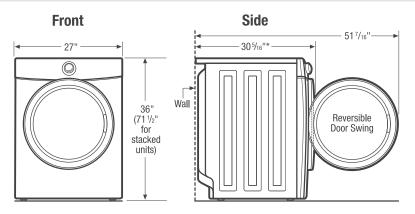


Product Dimensions			
A-Height (Single)	36"		
Height (Stacked)	71-1/2"		
B-Width	27"		
C-Depth	30-9/16"		
Depth with Door Open 90°	51-7/16"		
Pedestal Dimensions			
A-Height	15-1/4"		
B-Width	27"		
C-Depth	26-1/2"		
Depth with Drawer Fully Extended	42-1/2"		

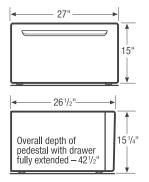
Accessories information available on the web at **frigidaire.com**

Front Load Dryer

FFQG5000QW 7.0 Cu. Ft. D.O.E. Gas



Rear 27" 120V Power cord 15/8" 33/4" 131/2" → Gas supply pipe ↑



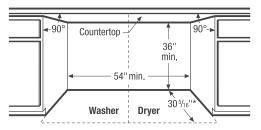
15" Pedestal Drawer Installation

Elevates dryer height to 51 1/4". For detailed pedestal installation, refer to instructions included with pedestal or on web.

Note: Pedestal Installation requires modified utility hookup locations. For details, refer to Product Installation Guide on web.

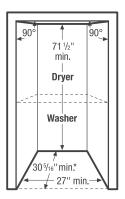
Built-In Installations

For built-in installations, NO minimum clearance required around sides or backs of units. For closet installation, allow additional 1" clearance between fronts of units and door. Location of plumbing, exhaust and utility hookups MUST be considered in built-in installations. For additional installation details, refer to Product Installation Guides on web.



Side-by-Side Units in Under-Counter Installation
Can be installed with standard countertop and/or cabinetry.

* To achieve minimal installation depth dimensions, dryer MUST be vented straight back. For installation with quick-turn 90° elbow, refer to Product Installation Guide on web for approximate clearances incurred with multi-directional exhausting options in freestanding, pedestal-mounted, or stacked installation.



Stacked Units in Recessed or Closet Installation

For detailed stacked installation, refer to instructions included with Stacking Kit or on web. **Note:** Stacked installation requires modified utility hookup locations for dryer. For details, refer to Product Installation Guide on web.

Front Load Dryer Specifications

- Product Shipping Weight (approx.) 140 Lbs.
- An electrical supply with grounded three-prong receptacle is required. The power supply circuit must be installed in accordance with current edition of National Electrical Code (ANSI/NFPA 70) and local codes & ordinances. (Do not use same circuit as washer.)
- Voltage Rating 120V/60 Hz/15 Amps
- Amps @ 120 Volts = 7 Amps
- Connected Load (kW Rating) @ 120 Volts = 0.75 kW
- Equipped with 120V 3-wire power supply cord, approx. 60" long.
- · Always consult local and national electric, gas & plumbing codes.
- Can be installed alone, with or without optional 15" Pedestal Drawer, or stacked above matching Frigidaire® Washer, which requires installation of optional Dryer Stacking Kit. (For installation details, refer to instructions included with optional pedestal or stacking kit or on web.)
- Can be built in with matching Frigidaire® Washer in under-counter, recessed or closet installation. (Refer to Built-In Installations on this page for cutout dimensions. For additional installation details, refer to Product Installation Guide on web.)
- Closet installation requires vented door with 2 unobstructed louvered openings, minimum 60 sq.in. each, located 3" from top and bottom of door. Full-length 120 sq.in. opening also acceptable. Allow additional 1" clearance between fronts of units and closed door.
- Do NOT install in area exposed to dripping water or outdoor weather conditions; where gasoline or other flammables are kept or stored; or where dryer comes in contact with curtains, drapes or anything that will obstruct flow of combustion and ventilation air.
- For garage installation, dryer MUST be located minimum 18" above floor.
- Floor MUST be solid with 1" maximum slope. Do NOT install on carpeted surface.

- Dryer MUST exhaust to outside of building, NOT into any concealed space.
- Exhaust installation requires minimum 4"-diameter rigid or semi-rigid metal duct with approved, unobstructed vent hood having swing-out damper(s). If installing rigid metal duct (preferred), do not exceed MAXIMUM venting run length of 64 ft., allow deductions for elbows and vents. If installing semi-rigid metal duct, do not exceed MAXIMUM venting run length of 8 ft., always allow deductions for elbows and vents (Refer to Product Installation Guide on web for additional information). Do NOT use flexible plastic or metal foil duct and use shortest run possible.
- Gas supply line should be 1/2" pipe and MUST have individual shutoff valve.
- Leveling legs supplied to level dryer properly and reduce excessive noise and vibration.

Note: For planning purposes only. Refer to Product Installation Guide on the web at frigidaire.com for detailed instructions.

Optional Accessories

- Dryer Stacking Kit (PN# STACKIT4X).
- •15" Classic White Pedestal Drawer (PN# CFPWD15W).
- Mobile Home Installation Kit (PN# 137067200).
- LP Gas Conversion Kit (PN# PCK4200).
- Drying Rack (PN# 137067300).

